- For wounds closed with suture glue, DO NOT scratch it off even though it may appear like a normal scab. Let it fall off naturally.
- Steri-strips will usually come off around 2 weeks.
 DO NOT peel them off forcefully.
- Apply antibiotic ointment as prescribed.
- Keep to your appointment and see the doctor/nurse for wound review.
- Visit a doctor immediately if the following occurs:
- Persistent and increasing pain at the wound site.
- Fever of 38°C or higher.
- Skin around the wound becomes red and swollen.
- Bleeding or foul-smelling discharge from the wound.
- ° Stitches give way or the dressing becomes dirty and wet.
- Any abnormal and prolonged symptoms which may be a cause of concern.

Support for Head Injury

The NNI Head Injury Support Group helps patients and their families understand the condition and how it impacts them.

To join the support group, contact TBI_enquiries@nni.com.sg

Scan the code for meeting dates



Contact Us

NNI@Changi General Hospital (CGH)

2 Simei Street 3, Singapore 529889 Email: appt_centre@cgh.com.sg

NNI@KK Women's and Children's Hospital (KKH)

100 Bukit Timah Road, Singapore 229899 Email: centralappt@kkh.com.sq

NNI@Khoo Teck Puat Hospital (KTPH)

90 Yishun Central, Singapore 768828 Email: ktph.appt@ktph.com.sg

NNI@Sengkang General Hospital (SKH)

110 Sengkang East Way, Singapore 544886 Email: appointments@skh.com.sg

NNI@Singapore General Hospital (SGH)

Outram Road, Singapore 169608 Email: appointments@sgh.com.sg

NNI@Tan Tock Seng Hospital (TTSH)

11 Jalan Tan Tock Seng, Singapore 308433 Email: appointments@nni.com.sg

NNI@Woodlands Health (WH)

17 Woodlands Drive 17, Singapore 737628 Email: appt@wh.com.sg

Make an Appointment

Download **Health** Hub to make, change, or cancel your appointment online.





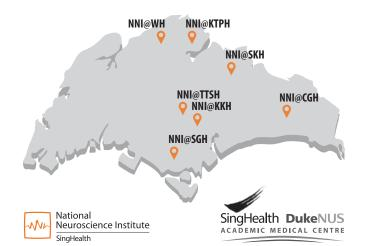




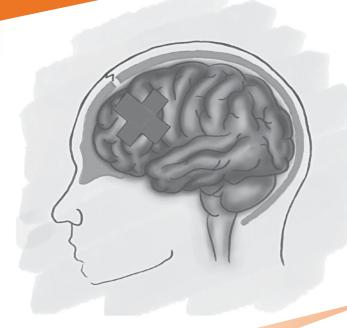


Scan the QR code to learn more about other neurological conditions

National Neuroscience Institute (NNI) operates out of seven hospitals in Singapore: CGH, KKH, KTPH, SKH, SGH, TTSH, WH



Neurosurgery Department



Head Injury

Brochure content serves as a guide only Speak to your doctor for more details





Understanding Head Injury

Traumatic brain injury, or more commonly called head injury, describes a variety of injuries to the scalp, skull, brain and underlying tissue and blood vessels in the head.

In Singapore, head injury occurs commonly after motor vehicle accidents, falls at home or at work, acts of violence, sports and recreational injuries. It is also the leading cause of disabilities and deaths in adults under 40 years of age. As a result, it has a significant impact on the patient, family and society.

The young, elderly, people who take blood thinners and those with problems such as alcohol abuse are prone to serious consequences after a head injury.

Symptoms of Head Injury

- Temporary or permanent loss of consciousness
- Nausea
- Vomiting
- Headache
- Giddiness
- Loss of memory

These symptoms may occur immediately or develop slowly over several hours to days. Even if no serious injury is found, careful observation by a responsible adult must occur in the first 24 – 48 hours after the injury.

For the first 24 hours after a head injury, the person SHOULD NOT:

- Be left alone
- Drive a vehicle or operate machinery
- Take alcohol or medications that can cause drowsiness

Call for help and go to the Emergency Department if:

- Signs get worse e.g. sleepiness, headache, vomiting, dizziness
- Changes in behaviour e.g. irritability, confusion
- Weakness/numbness in the arms/legs
- Difficulty walking/talking
- Fit/seizure occurs
- Blood or clear fluid comes out from the nose/ears

Diagnosing Head Injury

Based on a physical examination. A Computed Tomography (CT) scan of the brain is ordered if there are risks of bleeding.

Treating Head Injury

Head injury can be mild to severe, and damage to the brain may occur immediately at the time of injury, or develop after the injury due to swelling or further bleeding.

Treatment is individualised, depending on the type, degree and extent of injury.

The common types of head injury and treatment are:

- Scalp injury where bumps and cuts are sustained on the scalp. Treatments include cold compression and suturing.
- Skull fracture

There are two types of skull fracture:

 Undisplaced skull fracture is caused by a direct impact to the skull which causes it to break with no shattered fragments. No surgical treatment is required as the bone will heal by itself. Depressed skull fracture is caused by a direct impact to the skull which causes the shattered bones to be pushed into the brain (Figure 1). Antibiotics and surgery may be needed to prevent further brain injury, bleeding and infection.



Figure 1 Depressed skull fracture

- Concussion to the head is caused by a blow or violent shaking of the head. Most people recover without any permanent damage. Symptoms such as headache, giddiness, nausea and vomiting may persist but will generally get better over time. Treatment includes medication for symptom relief and adequate rest.
- **Contusion** is a "bruise" that may cause tissue damage and bleeding (Figure 2).

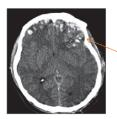
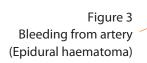


Figure 2
Contusion or bruising in the brain

 Haematomas (Blood clots) refer to the collection of blood in one or several locations of the brain. Treatments for contusion and haematomas include observation for worsening of symptoms and removal of blood clots. Prognosis depends on the type, size, and effect of the injuries on the brain (Figure 3 and 4).



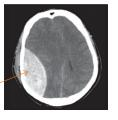




Figure 4
Bleeding from vein
(Subdural haematoma)

Managing Wounds

Adopt the following wound care methods:

- Check with your doctor if the wound can be left exposed.
- If your wound can be exposed, you are allowed to wash your hair gently with mild shampoo after 48 hours.
- DO NOT scratch, massage or stretch the wound area.
- Keep the dressing dry and clean at all times until it has been removed.
- If your dressing is loose, wet or dirty, visit a Polyclinic or General Practitioner (GP) to change it.